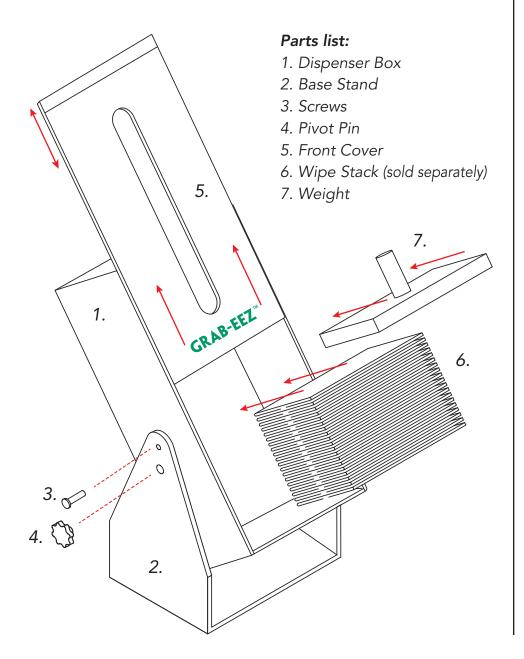
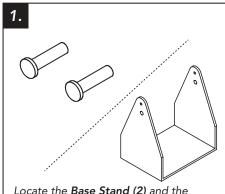
GRAB-EEZ™

Cleanroom Wipe Dispenser

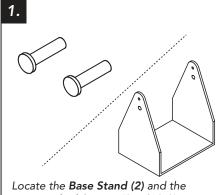
Assembly Instructions

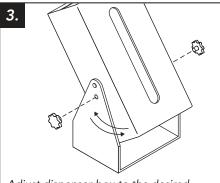


Assembly for table top use

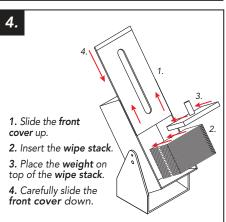


Line up the top holes in the Base Stand (2) and the Dispenser Box (1) and screw in the two supplied Screws (3.1 & 3.2) two supplied Screws (3.1 & 3.2)



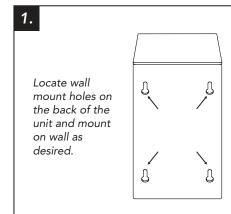


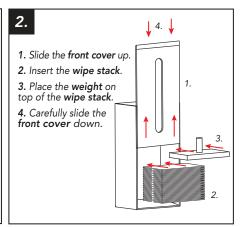
Adjust dispenser box to the desired angle, insert and tighten the Pivot Pin (4)



*Carefully place the weight and slide down the front cover to avoid damage to base

Assembly for wall mounting





*Carefully place the weight and slide down the front cover to avoid damage to base



Dimensions

